Volume Summary by User Interface and IP

From 08/21/2012 To 08/21/2012

2012-08-21 - Volume by User Interface

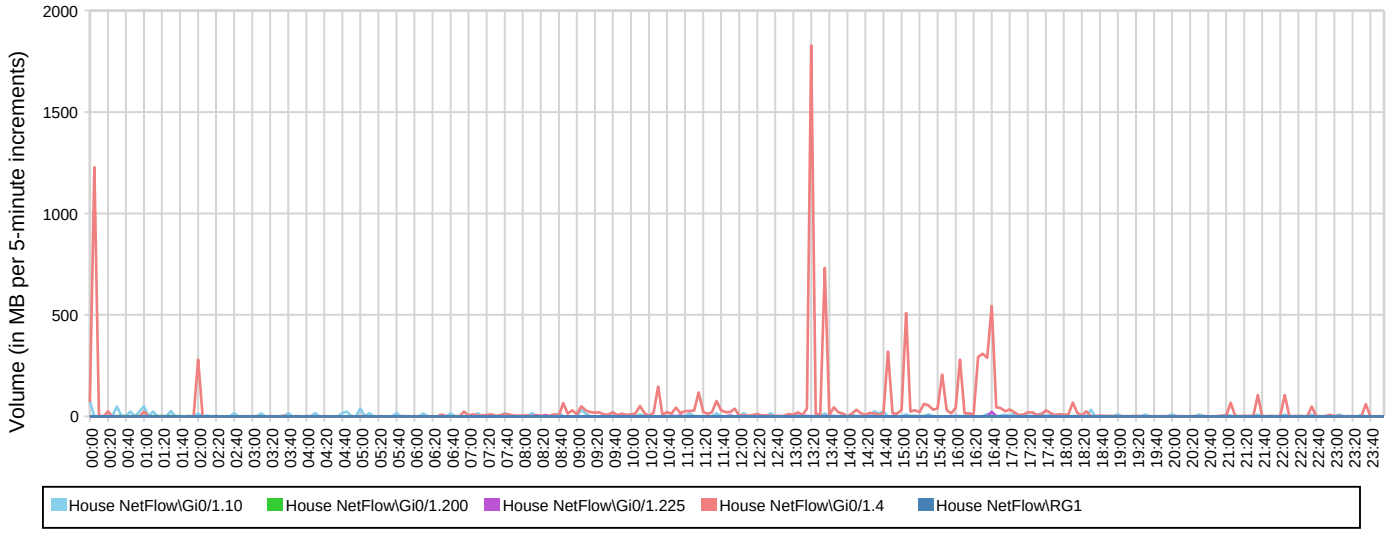

User Interface	Volume	Percent Up / Down	Percent of Total
House NetFlow\Gi0/1.4	9.70 GB	8.8% / 91.2%	89.08%
House NetFlow\Gi0/1.10	1.09 GB	43.5% / 56.5%	9.97%
House NetFlow\Gi0/1.225	62.75 MB	9.3% / 90.7%	0.56%
House NetFlow\Gi0/1.200	42.84 MB	100.0% / 0.0%	0.38%
House NetFlow\RG1	2.80 KB	0.0% / 100.0%	0.00%
Totals	**10.89 GB**	**12.6% / 87.4%**	**100.00%**

Copyright © 2012 TeleMate.Net Software. All rights reserved.

Volume Summary by User Interface and IP

From 08/21/2012 To 08/21/2012

2012-08-21 - Volume by User Address for House NetFlow\Gi0/1.10

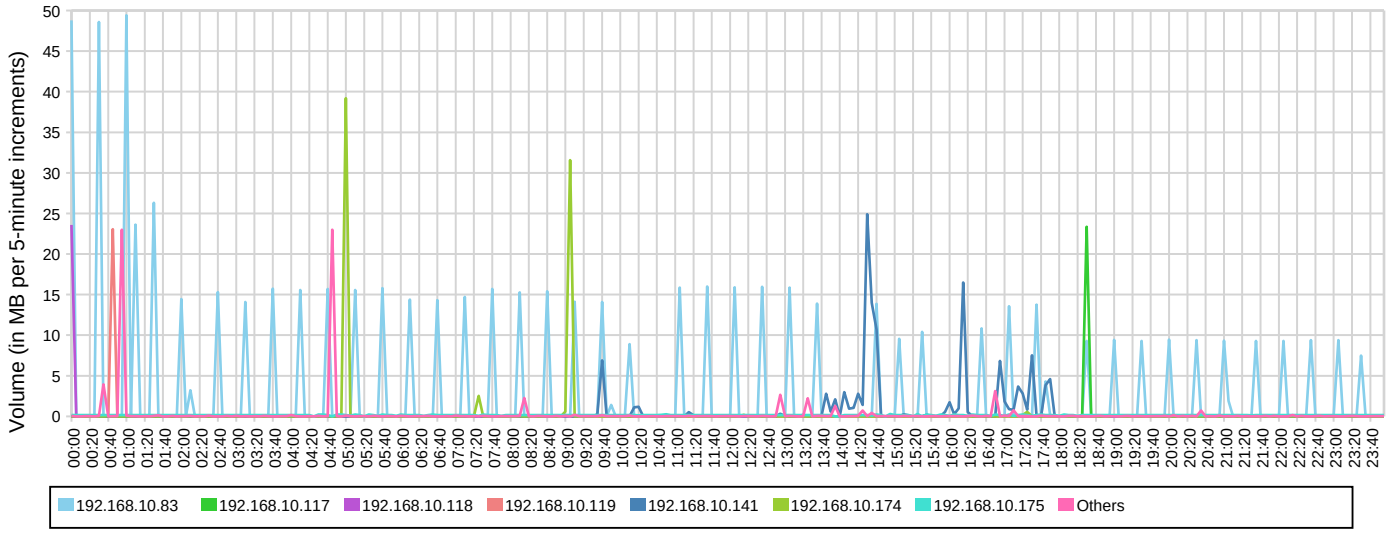

Top 30 User Addresses for House NetFlow\Gi0/1.10

User Address	User Name	Volume	Percent Up / Down	Percent of Total
192.168.10.83	192.168.10.83	723.23 MB	62.2% / 37.8%	65.03%
192.168.10.141	reubens-ipad	130.27 MB	18.2% / 81.8%	11.71%
192.168.10.174	192.168.10.174	75.42 MB	1.8% / 98.2%	6.78%
192.168.10.175	192.168.10.175	41.59 MB	2.6% / 97.4%	3.74%
192.168.10.118	192.168.10.118	23.58 MB	1.9% / 98.1%	2.12%
192.168.10.117	192.168.10.117	23.49 MB	3.4% / 96.6%	2.11%
192.168.10.119	50-76-227-244-static.hfc.comcastbusiness.net	23.19 MB	2.2% / 97.8%	2.09%
192.168.10.82	192.168.10.82	23.15 MB	2.3% / 97.7%	2.08%
192.168.10.78	192.168.10.78	22.98 MB	1.6% / 98.4%	2.07%
192.168.10.176	192.168.10.176	11.91 MB	2.4% / 97.6%	1.07%
192.168.10.149	192.168.10.149	8.01 MB	40.3% / 59.7%	0.72%
192.168.10.173	192.168.10.173	3.97 MB	10.4% / 89.6%	0.36%
192.168.10.172	192.168.10.172	477.36 KB	94.7% / 5.3%	0.04%
192.168.10.171	192.168.10.171	245.49 KB	79.5% / 20.5%	0.02%
192.168.10.177	192.168.10.177	226.77 KB	80.5% / 19.5%	0.02%
192.168.10.76	192.168.10.76	170.45 KB	54.6% / 45.4%	0.01%
192.168.10.85	192.168.10.85	156.86 KB	100.0% / 0.0%	0.01%
192.168.10.202	192.168.10.202	86.35 KB	98.1% / 1.9%	0.01%
192.168.10.114	192.168.10.114	33.12 KB	41.0% / 59.0%	0.00%
192.168.10.87	192.168.10.87	72	100.0% / 0.0%	0.00%
Totals		**1.09 GB**	**43.5% / 56.5%**	**100.00%**

Copyright © 2012 TeleMate.Net Software. All rights reserved.

Volume Summary by User Interface and IP

From 08/21/2012 To 08/21/2012

2012-08-21 - Volume by Site for House NetFlow\Gi0/1.10

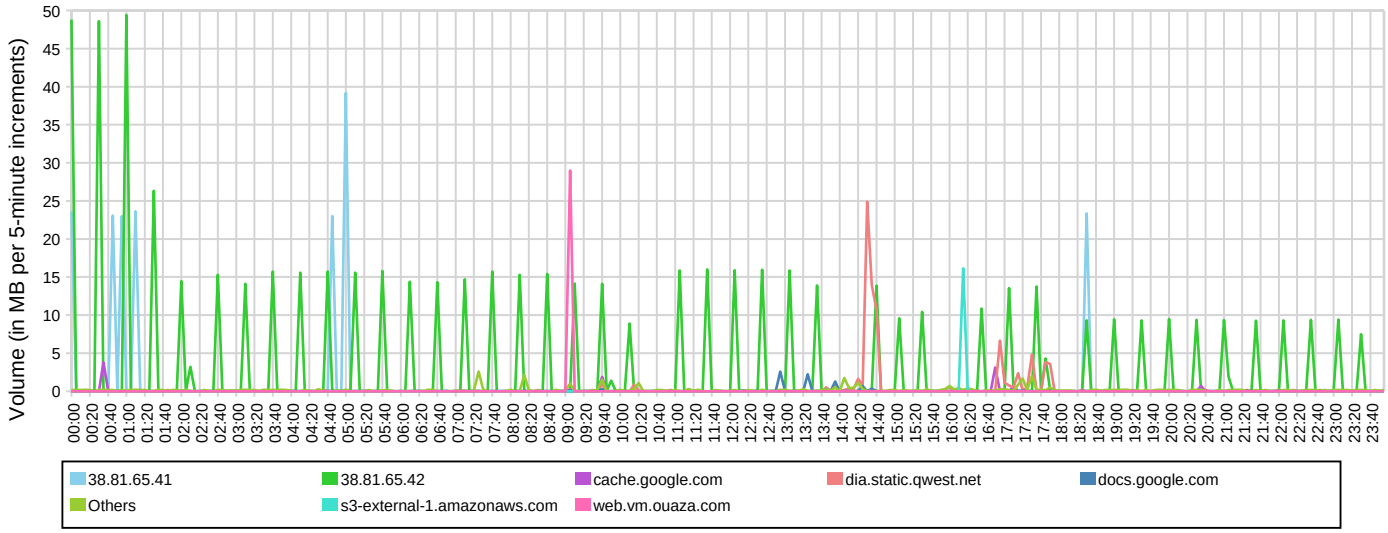

Top 30 Sites for House NetFlow\Gi0/1.10

Site	Category	Volume	Percent Up / Down	Percent of Total
38.81.65.42		699.81 MB	64.2% / 35.8%	62.92%
38.81.65.41		178.84 MB	2.1% / 97.9%	16.08%
dia.static.qwest.net	General Business	84.14 MB	3.6% / 96.4%	7.57%
web.vm.ouaza.com		29.00 MB	1.3% / 98.7%	2.61%
s3-external-1.amazonaws.com	Technology	16.15 MB	98.5% / 1.5%	1.45%
docs.google.com		10.57 MB	6.5% / 93.5%	0.95%
cache.google.com		10.06 MB	1.8% / 98.2%	0.90%
deploy.akamaitechnologies.com		6.13 MB	12.4% / 87.6%	0.55%
8.26.210.126	Streaming Media	3.37 MB	1.6% / 98.4%	0.30%
8.12.203.125		3.06 MB	2.4% / 97.6%	0.28%
mia3.r.cloudfront.net	Hosting Site	2.98 MB	4.8% / 95.2%	0.27%
4.27.2.253		2.55 MB	1.6% / 98.4%	0.23%
8.12.223.125	Streaming Media	2.51 MB	2.6% / 97.4%	0.23%
170.185.209.22		1.81 MB	79.6% / 20.4%	0.16%
170.185.209.25		1.81 MB	80.5% / 19.5%	0.16%
compute-1.amazonaws.com	Technology	1.79 MB	11.2% / 88.8%	0.16%
184.75.160.2	HTTPS Trusted	1.78 MB	26.8% / 73.2%	0.16%
sbk1.www.smartmoney.com	Finance/Investing	1.72 MB	16.9% / 83.1%	0.15%
8.254.56.254		1.17 MB	2.5% / 97.5%	0.11%
4.27.10.253		1.16 MB	2.4% / 97.6%	0.10%
s3-1.amazonaws.com	Technology	1.16 MB	7.0% / 93.0%	0.10%
65.54.93.113		1.16 MB	2.2% / 97.8%	0.10%
cds82.mia9.msecn.net		1.16 MB	2.2% / 97.8%	0.10%
cds51.mia9.msecn.net		1.16 MB	2.2% / 97.8%	0.10%
208.44.23.58	HTTPS Trusted	1.08 MB	17.8% / 82.2%	0.10%
204.160.108.254		1.02 MB	2.4% / 97.6%	0.09%
cds9.mia9.msecn.net		1.01 MB	2.2% / 97.8%	0.09%
cds122.mia9.msecn.net		1.01 MB	2.1% / 97.9%	0.09%
cds48.mia9.msecn.net		1.01 MB	2.1% / 97.9%	0.09%
8.12.218.126	Streaming Media	899.83 KB	2.4% / 97.6%	0.08%
Totals		**1.05 GB**	**44.7% / 55.3%**	**96.31%**

Copyright © 2012 TeleMate.Net Software. All rights reserved.

Volume Summary by User Interface and IP

From 08/21/2012 To 08/21/2012

2012-08-21 - Volume by Port for House NetFlow\Gi0/1.10

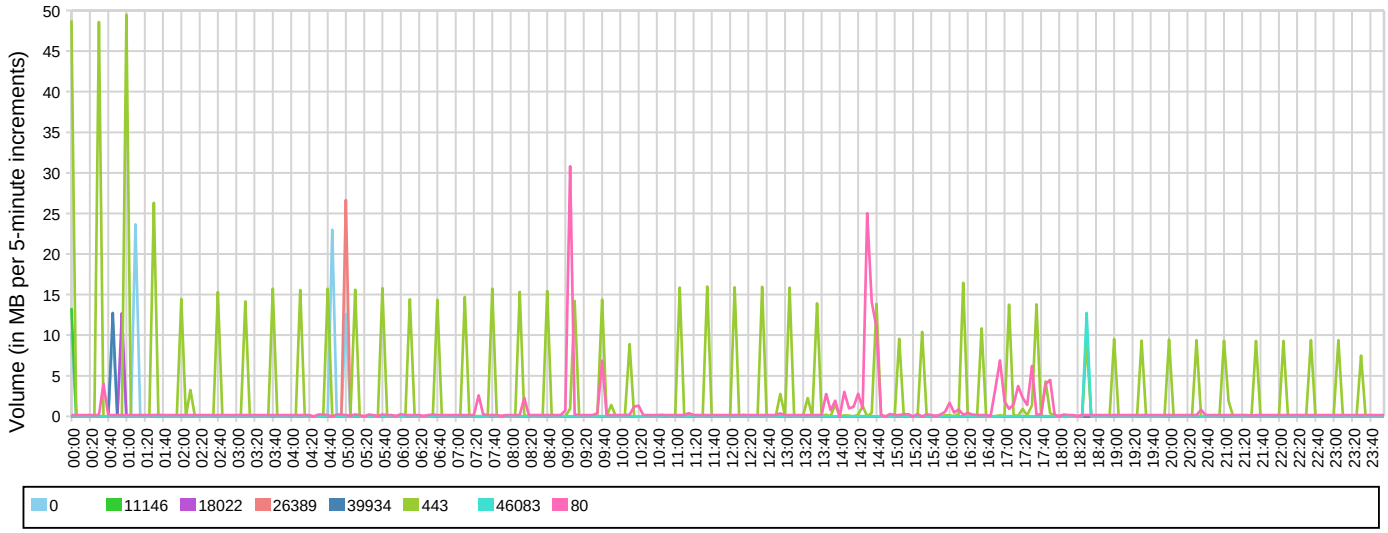

Top 30 Ports for House NetFlow\Gi0/1.10

Port	Protocol	Volume	Percent Up / Down	Percent of Total
443	https	735.03 MB	63.7% / 36.3%	66.09%
80	http	194.02 MB	4.1% / 95.9%	17.45%
26389	tcp	26.63 MB	1.0% / 99.0%	2.39%
11146	tcp	13.32 MB	1.7% / 98.3%	1.20%
39934	tcp	12.73 MB	1.7% / 98.3%	1.14%
46083	tcp	12.73 MB	1.7% / 98.3%	1.14%
18022	tcp	12.71 MB	1.5% / 98.5%	1.14%
24345	tcp	12.65 MB	1.1% / 98.9%	1.14%
15764	tcp	12.64 MB	1.0% / 99.0%	1.14%
58771	tcp	12.55 MB	1.0% / 99.0%	1.13%
35162	tcp	10.28 MB	1.7% / 98.3%	0.92%
59713	tcp	10.28 MB	1.7% / 98.3%	0.92%
64504	tcp	10.23 MB	1.3% / 98.7%	0.92%
10740	tcp	10.21 MB	1.1% / 98.9%	0.92%
53530	tcp	10.21 MB	1.7% / 98.3%	0.92%
41898	tcp	10.20 MB	1.0% / 99.0%	0.92%
3001	udp	3.62 MB	80.0% / 20.0%	0.33%
8969	tcp	674.37 KB	98.2% / 1.8%	0.06%
53	domain	602.81 KB	100.0% / 0.0%	0.05%
24369	tcp	331.33 KB	98.0% / 2.0%	0.03%
33777	tcp	108.96 KB	98.1% / 1.9%	0.01%
48378	tcp	60.10 KB	97.2% / 2.8%	0.01%
21	ftp	54.51 KB	100.0% / 0.0%	0.00%
26460	tcp	53.36 KB	97.0% / 3.0%	0.00%
43569	tcp	48.86 KB	96.9% / 3.1%	0.00%
19014	tcp	46.62 KB	96.8% / 3.2%	0.00%
19144	tcp	40.50 KB	96.6% / 3.4%	0.00%
993	imaps	20.23 KB	30.1% / 69.9%	0.00%
5223	tcp	19.81 KB	50.0% / 50.0%	0.00%
123	ntp	19.00 KB	52.7% / 47.3%	0.00%
Totals		**1.09 GB**	**43.5% / 56.5%**	**99.99%**

Copyright © 2012 TeleMate.Net Software. All rights reserved.

Volume Summary by User Interface and IP

From 08/21/2012 To 08/21/2012

2012-08-21 - Volume by User Address for House NetFlow\Gi0/1.200

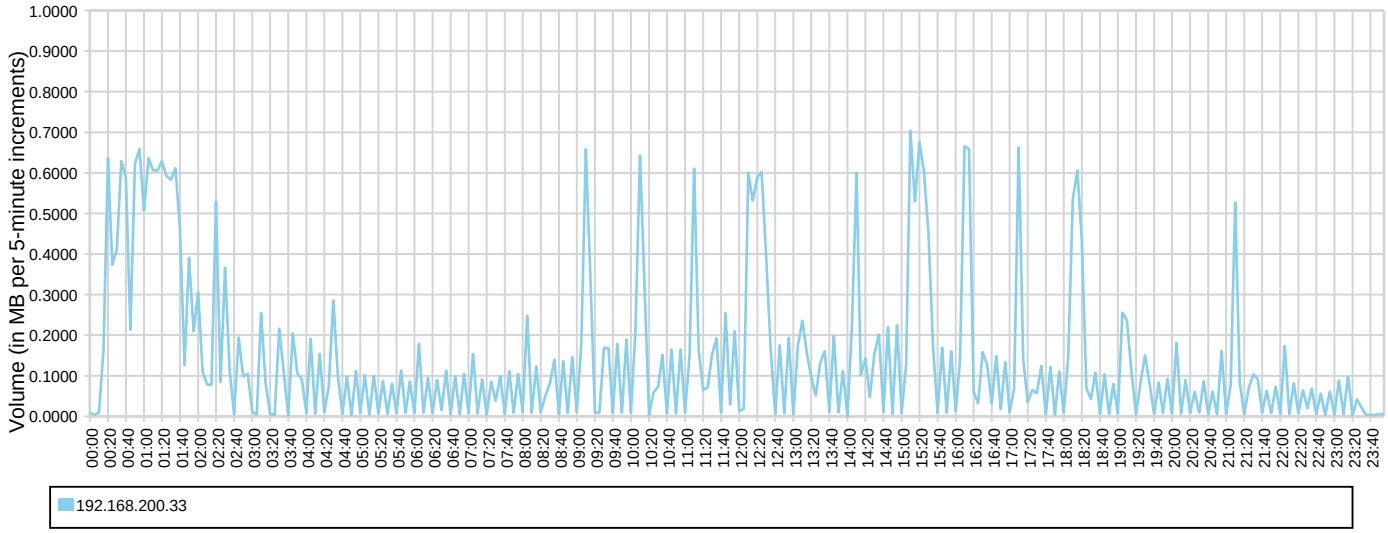

Top 30 User Addresses for House NetFlow\Gi0/1.200

User Address	User Name	Volume	Percent Up / Down	Percent of Total
192.168.200.33	ns02.telemate.net	42.84 MB	100.0% / 0.0%	100.00%
Totals		**42.84 MB**	**100.0% / 0.0%**	**100.00%**

Copyright © 2012 TeleMate.Net Software. All rights reserved.

Volume Summary by User Interface and IP

From 08/21/2012 To 08/21/2012

2012-08-21 - Volume by Site for House NetFlow\Gi0/1.200

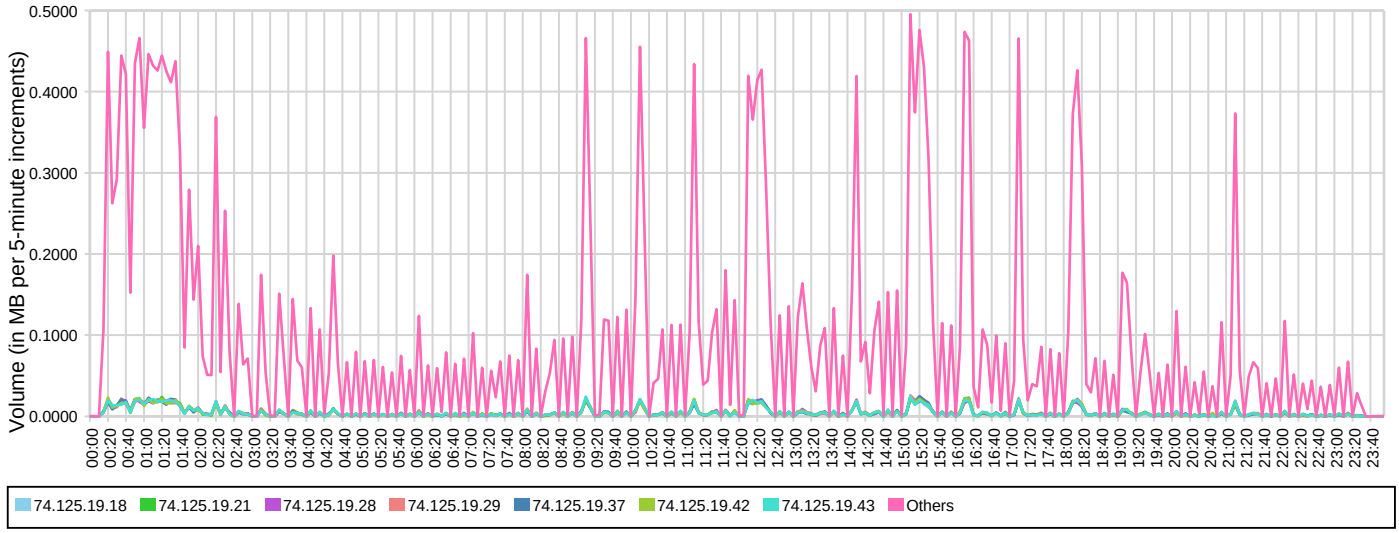

Top 30 Sites for House NetFlow\Gi0/1.200

Site	Category	Volume	Percent Up / Down	Percent of Total
74.125.19.29		1.30 MB	100.0% / 0.0%	3.04%
74.125.19.43		1.30 MB	100.0% / 0.0%	3.02%
74.125.19.18	Web Search	1.29 MB	100.0% / 0.0%	3.01%
74.125.19.21		1.29 MB	100.0% / 0.0%	3.01%
74.125.19.42		1.29 MB	100.0% / 0.0%	3.01%
74.125.19.37		1.29 MB	100.0% / 0.0%	3.01%
74.125.19.28		1.29 MB	100.0% / 0.0%	3.01%
74.125.19.23		1.29 MB	100.0% / 0.0%	3.00%
74.125.19.31		1.28 MB	100.0% / 0.0%	3.00%
74.125.19.47		1.28 MB	100.0% / 0.0%	3.00%
74.125.19.30		1.28 MB	100.0% / 0.0%	3.00%
74.125.19.16		1.28 MB	100.0% / 0.0%	2.99%
74.125.19.17	Web Search	1.28 MB	100.0% / 0.0%	2.99%
74.125.19.45		1.28 MB	100.0% / 0.0%	2.98%
74.125.19.24		1.28 MB	100.0% / 0.0%	2.98%
74.125.19.32		1.27 MB	100.0% / 0.0%	2.98%
74.125.19.36		1.27 MB	100.0% / 0.0%	2.97%
74.125.19.46		1.27 MB	100.0% / 0.0%	2.97%
74.125.19.38		1.27 MB	100.0% / 0.0%	2.97%
74.125.19.40		1.27 MB	100.0% / 0.0%	2.97%
74.125.19.19	Web Search	1.27 MB	100.0% / 0.0%	2.97%
74.125.19.25		1.27 MB	100.0% / 0.0%	2.96%
74.125.19.39		1.27 MB	100.0% / 0.0%	2.96%
74.125.19.35		1.27 MB	100.0% / 0.0%	2.96%
74.125.19.44	Web Search	1.27 MB	100.0% / 0.0%	2.96%
74.125.19.27		1.27 MB	100.0% / 0.0%	2.95%
74.125.19.41		1.27 MB	100.0% / 0.0%	2.95%
74.125.19.33	HTTPS Trusted	1.26 MB	100.0% / 0.0%	2.94%
74.125.19.20		1.26 MB	100.0% / 0.0%	2.94%
74.125.19.22		1.26 MB	100.0% / 0.0%	2.94%
Totals		**38.32 MB**	**100.0% / 0.0%**	**89.45%**

Copyright © 2012 TeleMate.Net Software. All rights reserved.

Volume Summary by User Interface and IP

From 08/21/2012 To 08/21/2012

2012-08-21 - Volume by Port for House NetFlow\Gi0/1.200

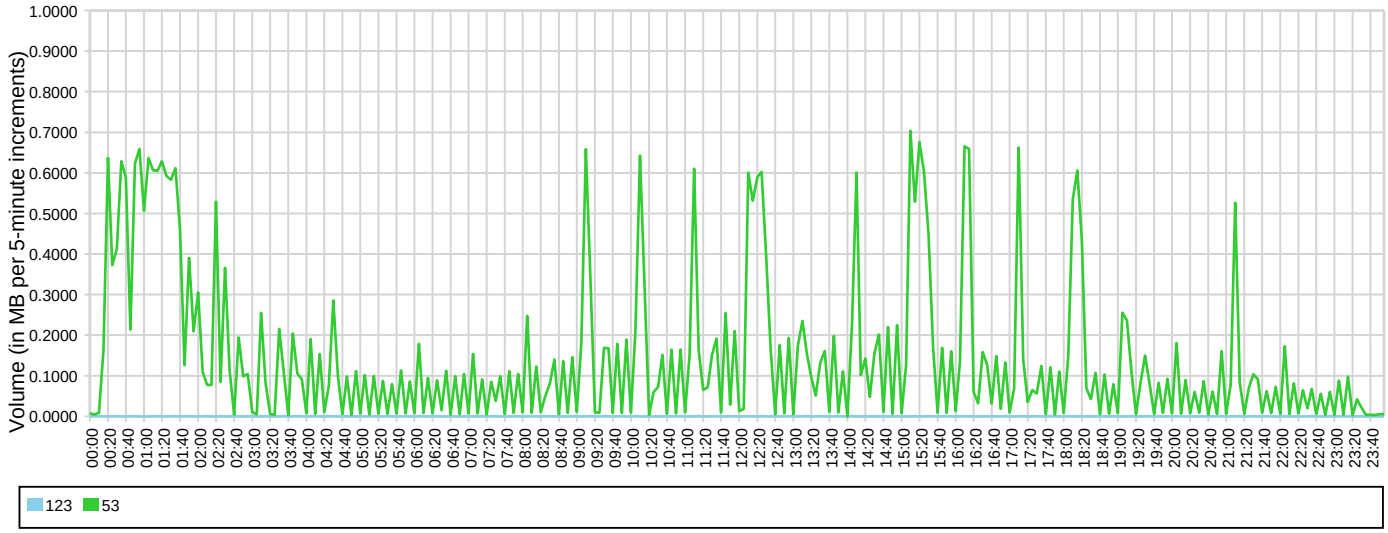

Top 30 Ports for House NetFlow\Gi0/1.200

Port	Protocol	Volume	Percent Up / Down	Percent of Total
53	domain	42.80 MB	100.0% / 0.0%	99.92%
123	ntp	36.29 KB	50.9% / 49.1%	0.08%
Totals		**42.84 MB**	**100.0% / 0.0%**	**100.00%**

Copyright © 2012 TeleMate.Net Software. All rights reserved.

Volume Summary by User Interface and IP

From 08/21/2012 To 08/21/2012

2012-08-21 - Volume by User Address for House NetFlow\Gi0/1.225

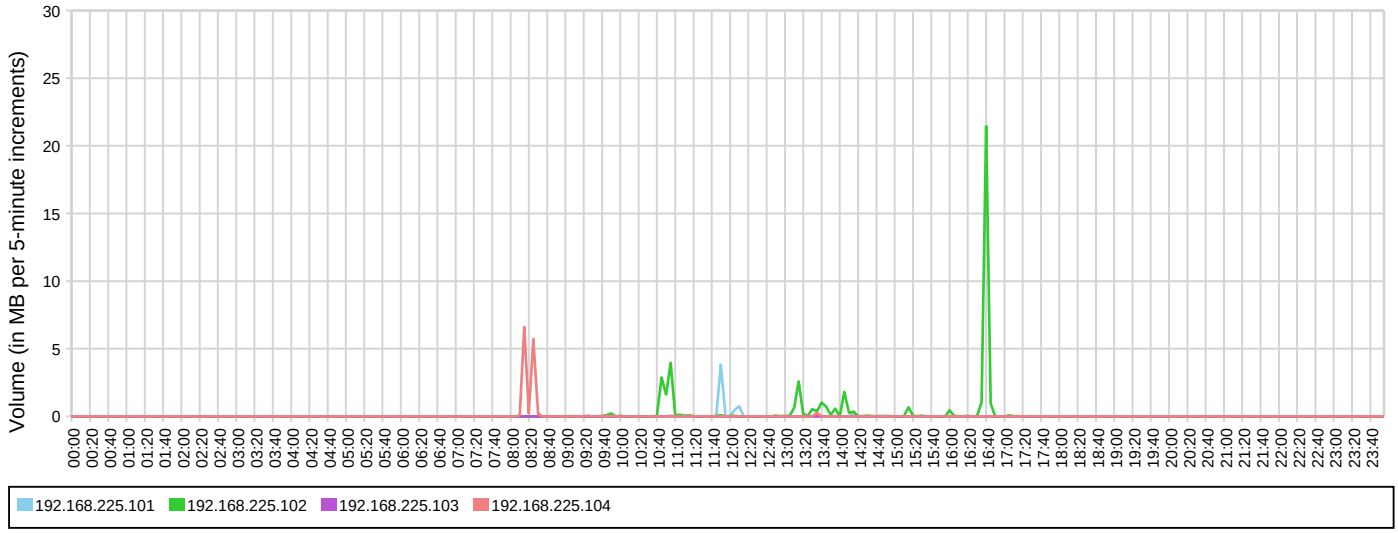

Top 30 User Addresses for House NetFlow\Gi0/1.225

User Address	User Name	Volume	Percent Up / Down	Percent of Total
192.168.225.102	192.168.225.102	43.72 MB	7.1% / 92.9%	69.67%
192.168.225.104	192.168.225.104	13.15 MB	3.4% / 96.6%	20.96%
192.168.225.101	192.168.225.101	5.86 MB	39.7% / 60.3%	9.34%
192.168.225.103	192.168.225.103	18.52 KB	29.3% / 70.7%	0.03%
Totals		**62.75 MB**	**9.3% / 90.7%**	**100.00%**

Copyright © 2012 TeleMate.Net Software. All rights reserved.

Volume Summary by User Interface and IP

From 08/21/2012 To 08/21/2012

2012-08-21 - Volume by Site for House NetFlow\Gi0/1.225

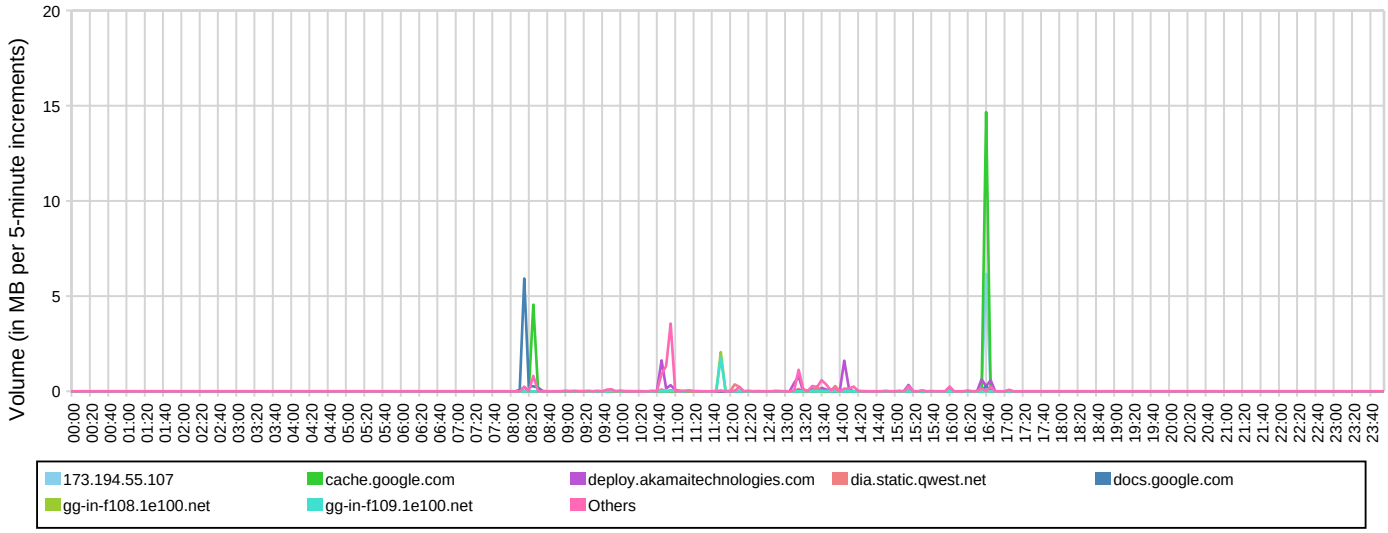

Top 30 Sites for House NetFlow\Gi0/1.225

Site	Category	Volume	Percent Up / Down	Percent of Total
cache.google.com		19.22 MB	0.8% / 99.2%	30.62%
deploy.akamaitechnologies.com		7.62 MB	7.2% / 92.8%	12.14%
docs.google.com		6.99 MB	4.4% / 95.6%	11.14%
173.194.55.107		6.18 MB	1.1% / 98.9%	9.85%
gg-in-f108.1e100.net		2.11 MB	95.0% / 5.0%	3.36%
gg-in-f109.1e100.net		1.90 MB	3.9% / 96.1%	3.02%
dia.static.qwest.net	General Business	1.81 MB	9.8% / 90.2%	2.89%
24.143.193.139	HTTPS Trusted	1.67 MB	1.3% / 98.7%	2.66%
24.143.193.186	HTTPS Trusted	1.59 MB	1.3% / 98.7%	2.53%
xx-fbcdn-01-02-mia1.facebook.com	Society	1.24 MB	2.8% / 97.2%	1.97%
touch.www.linkedin.com	General Business	992.07 KB	48.5% / 51.5%	1.54%
31.13.73.10	HTTPS Trusted	860.14 KB	3.1% / 96.9%	1.34%
www2.l.google.com	Web Search	654.40 KB	16.8% / 83.2%	1.02%
s3-1.amazonaws.com	Technology	599.29 KB	5.8% / 94.2%	0.93%
web17.elements.vml.sbp1.digitalwest.net		569.06 KB	5.5% / 94.5%	0.89%
yh-in-f132.1e100.net		497.66 KB	4.3% / 95.7%	0.77%
s3-us-west-2.amazonaws.com	Technology	340.31 KB	3.0% / 97.0%	0.53%
208.44.23.114	HTTPS Trusted	321.41 KB	12.9% / 87.1%	0.50%
8.12.218.126	Streaming Media	300.35 KB	4.9% / 95.1%	0.47%
17.173.66.41	HTTPS Trusted	298.09 KB	8.0% / 92.0%	0.46%
23.66.231.59	HTTPS Trusted	290.84 KB	5.3% / 94.7%	0.45%
vcs-u3-star-i-myc.mail.vip.ne1.yahoo.com		282.99 KB	6.6% / 93.4%	0.44%
24.143.193.146	HTTPS Trusted	275.26 KB	2.5% / 97.5%	0.43%
iodatacenters.com	Technology	230.13 KB	2.5% / 97.5%	0.36%
72.21.195.65	HTTPS Trusted	225.61 KB	11.7% / 88.3%	0.35%
207.200.46.222	HTTPS Trusted	219.79 KB	6.5% / 93.5%	0.34%
198.185.2.101		179.05 KB	3.3% / 96.7%	0.28%
17.158.28.37	HTTPS Trusted	177.08 KB	50.4% / 49.6%	0.28%
api-read-slb-10-01-prn1.facebook.com	Society	176.80 KB	53.5% / 46.5%	0.28%
vcs-u2-star-i-myc.mail.vip.bf1.yahoo.com		161.53 KB	9.6% / 90.4%	0.25%
Totals		**57.78 MB**	**7.7% / 92.3%**	**92.09%**

Copyright © 2012 TeleMate.Net Software. All rights reserved.

Volume Summary by User Interface and IP

From 08/21/2012 To 08/21/2012

2012-08-21 - Volume by Port for House NetFlow\Gi0/1.225

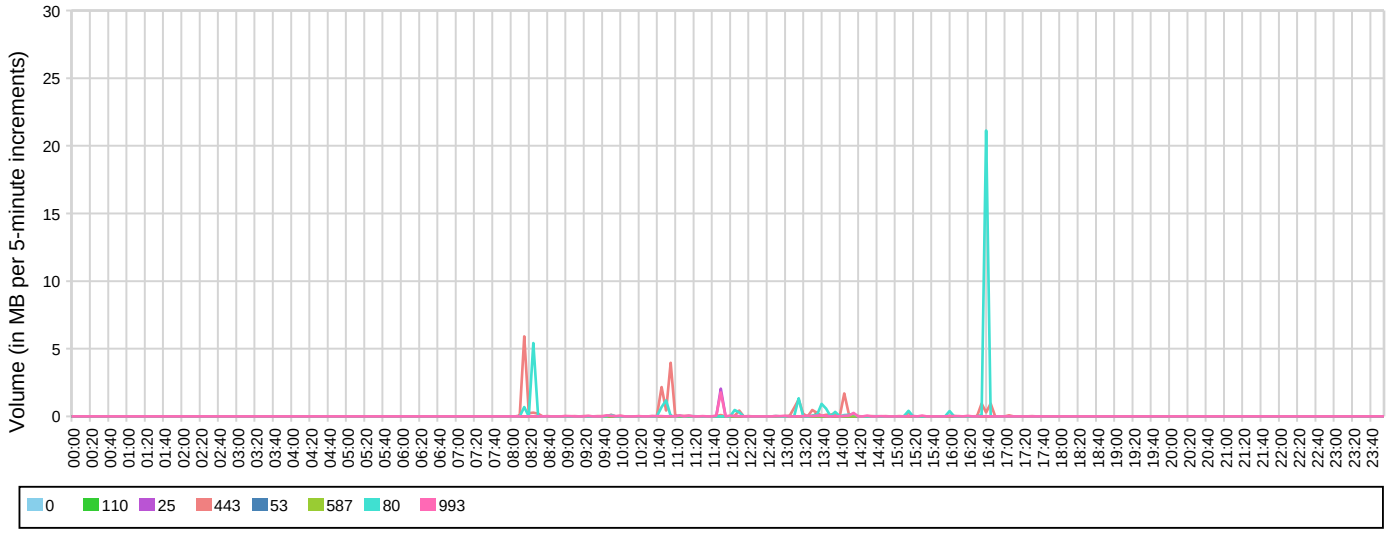

Top 30 Ports for House NetFlow\Gi0/1.225

Port	Protocol	Volume	Percent Up / Down	Percent of Total
80	http	34.77 MB	2.8% / 97.2%	55.41%
443	https	22.14 MB	10.0% / 90.0%	35.29%
993	imaps	3.16 MB	9.9% / 90.1%	5.04%
25	smtp	2.09 MB	95.8% / 4.2%	3.33%
110	pop3	218.55 KB	3.8% / 96.2%	0.34%
53	domain	158.85 KB	100.0% / 0.0%	0.25%
587	submission	99.80 KB	100.0% / 0.0%	0.16%
465	smtps	93.84 KB	100.0% / 0.0%	0.15%
8883	tcp	8.28 KB	100.0% / 0.0%	0.01%
5223	tcp	6.31 KB	100.0% / 0.0%	0.01%
5228	tcp	4.28 KB	100.0% / 0.0%	0.01%
3003	tcp	3.81 KB	100.0% / 0.0%	0.01%
16385	udp	1.03 KB	100.0% / 0.0%	0.00%
16386	udp	1.03 KB	100.0% / 0.0%	0.00%
16384	udp	924	100.0% / 0.0%	0.00%
13	daytime	660	100.0% / 0.0%	0.00%
123	ntp	380	60.0% / 40.0%	0.00%
20001	tcp	368	100.0% / 0.0%	0.00%
19294	tcp	180	100.0% / 0.0%	0.00%
Totals		**62.75 MB**	**9.3% / 90.7%**	**100.00%**

Copyright © 2012 TeleMate.Net Software. All rights reserved.

Volume Summary by User Interface and IP

From 08/21/2012 To 08/21/2012

2012-08-21 - Volume by User Address for House NetFlow\Gi0/1.4

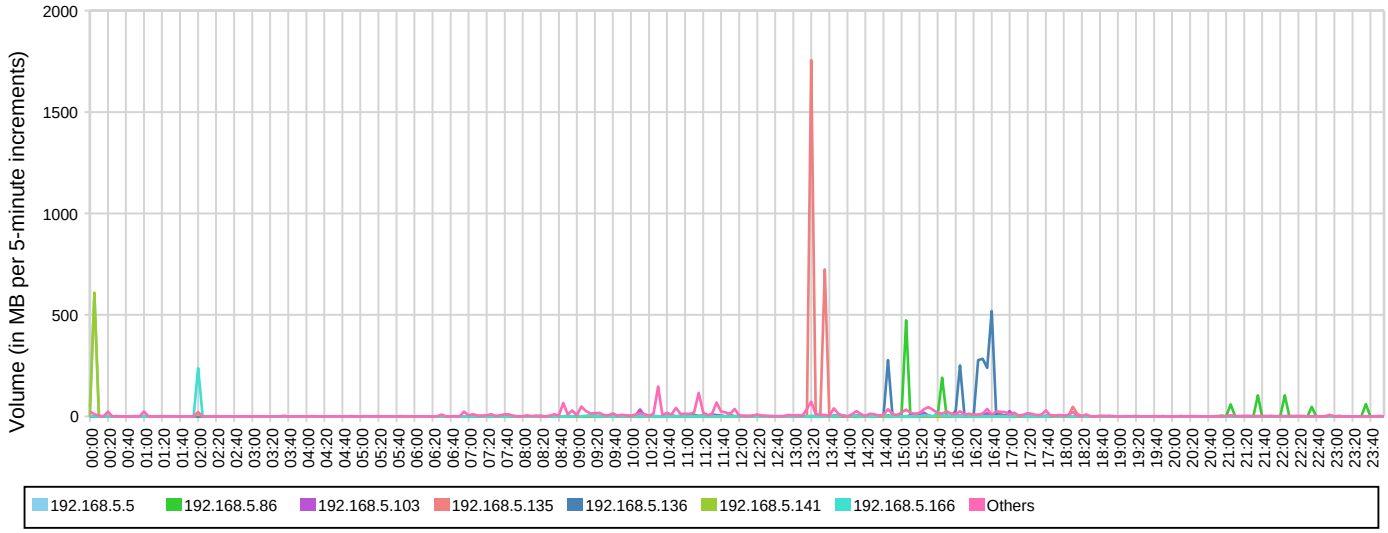

Top 30 User Addresses for House NetFlow\Gi0/1.4

User Address	User Name	Volume	Percent Up / Down	Percent of Total
192.168.5.135	192.168.5.135	2.51 GB	0.9% / 99.1%	25.86%
192.168.5.136	telemate\william.babij	1.84 GB	1.6% / 98.4%	18.97%
192.168.5.86	192.168.5.86	1.16 GB	32.1% / 67.9%	11.94%
192.168.5.5	atl01svrsw01.telemate.net	713.15 MB	0.0% / 100.0%	7.18%
192.168.5.141	demo01,telemate\william.babij	619.78 MB	1.6% / 98.4%	6.24%
192.168.5.103	telemate\darrin.patterson	361.64 MB	12.7% / 87.3%	3.64%
192.168.5.166	usradubey01,telemate\adam.dubey	325.77 MB	4.2% / 95.8%	3.28%
192.168.5.145	telemate\rene.campbell,rcampbell7d	287.06 MB	5.8% / 94.2%	2.89%
192.168.5.130	telemate\james.wooden	206.18 MB	13.4% / 86.6%	2.08%
192.168.5.185	tm-citrix1.telemate.net	178.22 MB	13.3% / 86.7%	1.79%
192.168.5.111	192.168.5.111	159.35 MB	1.6% / 98.4%	1.60%
192.168.5.72	telemate\eric.turner,usreturner01.telemate.net	153.37 MB	13.5% / 86.5%	1.54%
10.2.2.64	atl01exs10.telemate.net	152.28 MB	100.0% / 0.0%	1.53%
192.168.5.148	skicker	146.82 MB	1.2% / 98.8%	1.48%
192.168.5.160	telemate\lola.orr,usrlorr02	113.74 MB	16.7% / 83.3%	1.14%
192.168.5.105	telemate\brett.hujik	110.04 MB	13.4% / 86.6%	1.11%
192.168.5.192	tm-citrix2.telemate.net	103.65 MB	12.0% / 88.0%	1.04%
192.168.5.41	nsproxy.telemate.net	81.26 MB	6.3% / 93.7%	0.82%
192.168.5.173	telemate\henry.lewis	80.43 MB	8.8% / 91.2%	0.81%
192.168.5.147	usrjdrake02,telemate\jennie.drake	75.01 MB	6.4% / 93.6%	0.75%
192.168.5.156	athena	68.02 MB	6.1% / 93.9%	0.68%
192.168.5.170	usrrichardson01,telemate\reuben.richardson	52.90 MB	10.4% / 89.6%	0.53%
192.168.5.91	telemate\john.oreilly	48.73 MB	10.3% / 89.7%	0.49%
192.168.5.172	telemate-23ecc9	43.25 MB	1.9% / 98.1%	0.44%
192.168.5.75	telemate\sean.oneil,spo.telemate.net	36.12 MB	10.6% / 89.4%	0.36%
192.168.5.155	192.168.5.155	28.08 MB	20.1% / 79.9%	0.28%
192.168.5.80	webfilter80.telemate.net	27.46 MB	7.7% / 92.3%	0.28%
192.168.5.84	192.168.5.84	23.21 MB	2.6% / 97.4%	0.23%
192.168.5.151	telemate\cathy.adams,usrcadams01	20.25 MB	11.9% / 88.1%	0.20%
192.168.5.152	usrjworkman01	18.33 MB	14.5% / 85.5%	0.18%
Totals		**9.64 GB**	**8.5% / 91.5%**	**99.38%**

Copyright © 2012 TeleMate.Net Software. All rights reserved.

Volume Summary by User Interface and IP

From 08/21/2012 To 08/21/2012

2012-08-21 - Volume by Site for House NetFlow\Gi0/1.4

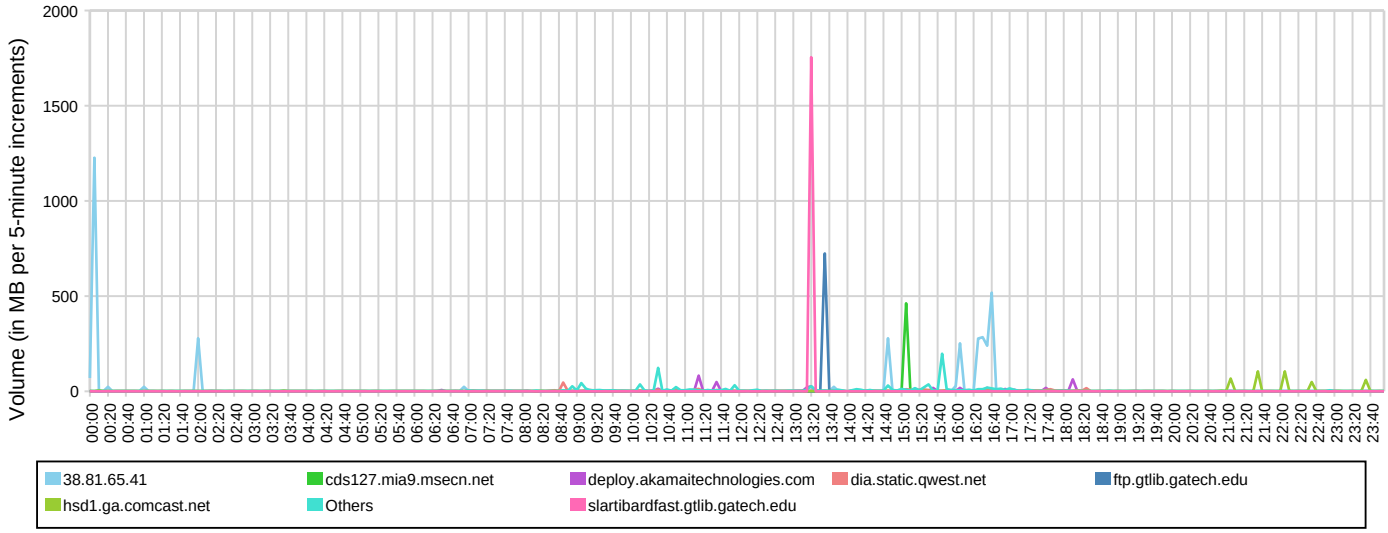

Top 30 Sites for House NetFlow\Gi0/1.4

Site	Category	Volume	Percent Up / Down	Percent of Total
38.81.65.41		3.46 GB	1.5% / 98.5%	35.68%
slartibardfast.gtlib.gatech.edu	Education	1.71 GB	0.5% / 99.5%	17.67%
ftp.gtlib.gatech.edu	Education	723.37 MB	0.5% / 99.5%	7.28%
cds127.mia9.msecn.net		464.18 MB	1.1% / 98.9%	4.67%
hsd1.ga.comcast.net	Portal	449.77 MB	84.8% / 15.2%	4.53%
deploy.akamaitechnologies.com		442.40 MB	4.4% / 95.6%	4.45%
dia.static.qwest.net	General Business	373.04 MB	7.0% / 93.0%	3.75%
65.54.93.49	HTTPS Trusted	190.85 MB	1.1% / 98.9%	1.92%
72.21.81.253	HTTPS Trusted	174.79 MB	0.9% / 99.1%	1.76%
docs.google.com		108.42 MB	21.5% / 78.5%	1.09%
cache.google.com		59.95 MB	1.6% / 98.4%	0.60%
nlsnga.dsl.dynamic.tds.net		55.22 MB	76.9% / 23.1%	0.56%
outbounds7.obsmtp.com		54.68 MB	97.7% / 2.3%	0.55%
69.31.72.245		53.35 MB	1.8% / 98.2%	0.54%
www2.l.google.com	Web Search	52.83 MB	27.3% / 72.7%	0.53%
107.14.43.138	HTTPS Trusted	47.54 MB	1.7% / 98.3%	0.48%
web.vm.ouaza.com		35.04 MB	0.9% / 99.1%	0.35%
vip13.lb40.atla.cotendo.net		29.62 MB	5.0% / 95.0%	0.30%
fcds330.iad.llnw.net	Streaming Media	28.20 MB	1.4% / 98.6%	0.28%
facebook.com		27.82 MB	22.8% / 77.2%	0.28%
69.31.72.230		27.04 MB	1.4% / 98.6%	0.27%
69.31.72.221		26.52 MB	1.5% / 98.5%	0.27%
a23-1-76-244.deploy.akamaitechnologies.com		24.91 MB	3.4% / 96.6%	0.25%
googlemail.l.google.com	Web E-Mail	24.27 MB	39.1% / 60.9%	0.24%
31.13.73.10	HTTPS Trusted	24.13 MB	3.0% / 97.0%	0.24%
xx-fbcdn-01-02-mia1.facebook.com	Society	22.34 MB	3.0% / 97.0%	0.22%
yh-in-f132.1e100.net		19.67 MB	10.3% / 89.7%	0.20%
ld106.inmotionhosting.com		19.57 MB	1.1% / 98.9%	0.20%
compute-1.amazonaws.com	Technology	19.50 MB	31.3% / 68.7%	0.20%
mia3.r.cloudfront.net	Hosting Site	19.23 MB	4.3% / 95.7%	0.19%
Totals		**8.69 GB**	**7.5% / 92.5%**	**89.57%**

Copyright © 2012 TeleMate.Net Software. All rights reserved.

Volume Summary by User Interface and IP

From 08/21/2012 To 08/21/2012

2012-08-21 - Volume by Port for House NetFlow\Gi0/1.4

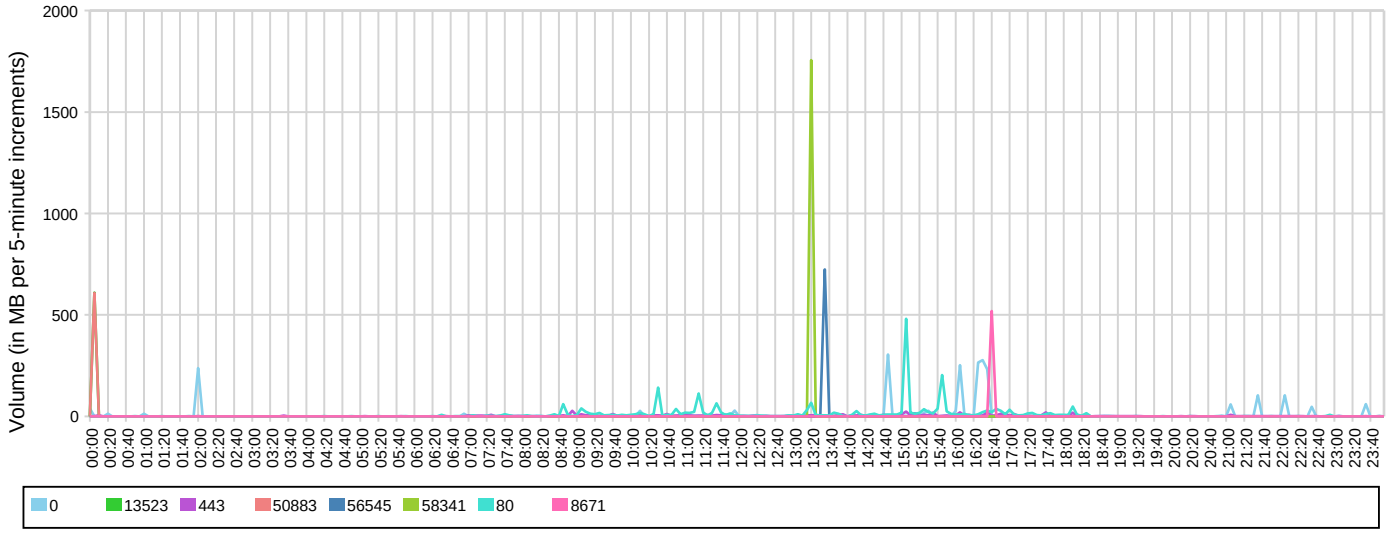

Top 30 Ports for House NetFlow\Gi0/1.4

Port	Protocol	Volume	Percent Up / Down	Percent of Total
80	http	2.45 GB	6.8% / 93.2%	25.23%
58341	tcp	1.71 GB	0.5% / 99.5%	17.67%
56545	tcp	723.36 MB	0.5% / 99.5%	7.28%
443	https	711.15 MB	27.8% / 72.2%	7.16%
13523	tcp	609.07 MB	1.5% / 98.5%	6.13%
50883	tcp	607.65 MB	1.4% / 98.6%	6.12%
8671	tcp	518.38 MB	1.5% / 98.5%	5.22%
1194	udp	398.29 MB	89.5% / 10.5%	4.01%
62588	tcp	238.52 MB	1.5% / 98.5%	2.40%
24036	tcp	238.16 MB	1.5% / 98.5%	2.40%
32764	tcp	238.01 MB	1.5% / 98.5%	2.40%
12127	tcp	237.94 MB	1.4% / 98.6%	2.39%
43931	tcp	237.63 MB	1.3% / 98.7%	2.39%
26737	tcp	232.55 MB	1.5% / 98.5%	2.34%
1935	tcp	158.64 MB	1.7% / 98.3%	1.60%
25	smtp	70.22 MB	77.3% / 22.7%	0.71%
993	imaps	33.33 MB	6.8% / 93.2%	0.34%
49386	tcp	27.09 MB	1.7% / 98.3%	0.27%
15724	tcp	26.76 MB	1.5% / 98.5%	0.27%
30751	tcp	26.76 MB	1.4% / 98.6%	0.27%
30952	tcp	26.75 MB	1.4% / 98.6%	0.27%
56247	tcp	13.18 MB	1.5% / 98.5%	0.13%
25729	tcp	13.18 MB	1.5% / 98.5%	0.13%
22977	tcp	13.18 MB	1.5% / 98.5%	0.13%
33521	tcp	12.79 MB	1.7% / 98.3%	0.13%
29297	tcp	12.73 MB	1.7% / 98.3%	0.13%
34631	tcp	12.73 MB	1.7% / 98.3%	0.13%
62443	tcp	12.73 MB	1.7% / 98.3%	0.13%
57529	tcp	12.64 MB	1.5% / 98.5%	0.13%
48480	tcp	12.61 MB	1.5% / 98.5%	0.13%
Totals		**9.51 GB**	**8.7% / 91.3%**	**98.01%**

Copyright © 2012 TeleMate.Net Software. All rights reserved.

Volume Summary by User Interface and IP

From 08/21/2012 To 08/21/2012

2012-08-21 - Volume by User Address for House NetFlow\RG1

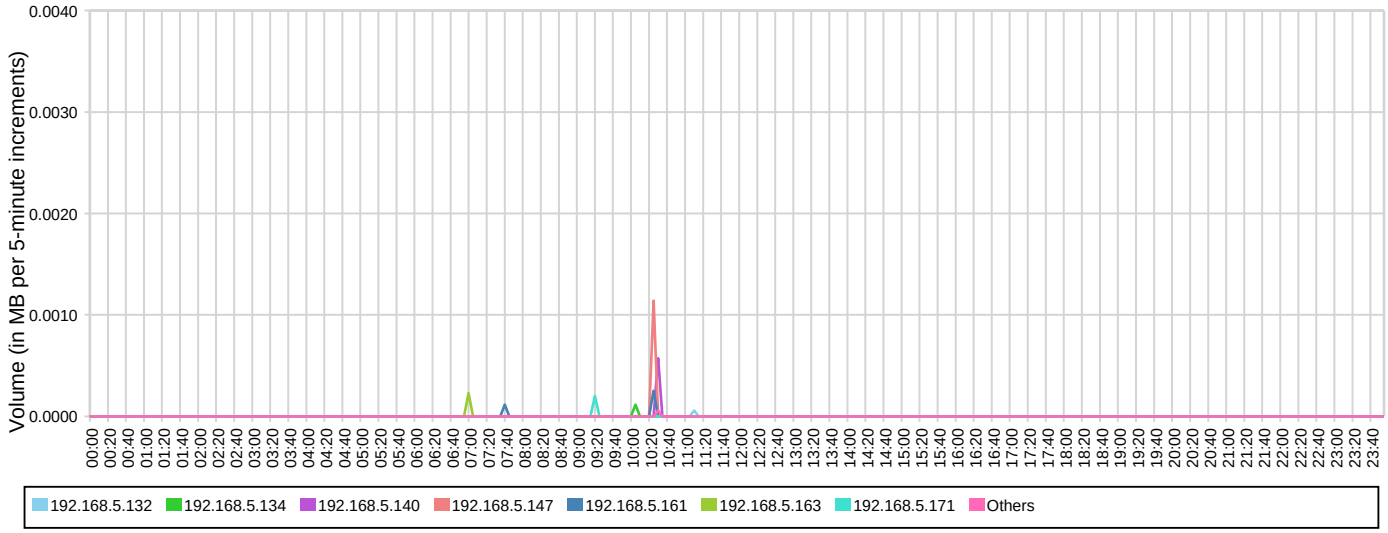

Top 30 User Addresses for House NetFlow\RG1

User Address	User Name	Volume	Percent Up / Down	Percent of Total
192.168.5.147	usrjdrake02,telemate\jennie.drake	1.17 KB	0.0% / 100.0%	41.70%
192.168.5.140	android-606eeef996ebbb4c	600	0.0% / 100.0%	20.92%
192.168.5.161	192.168.5.161	384	0.0% / 100.0%	13.39%
192.168.5.163	android_a100001351021c	240	0.0% / 100.0%	8.37%
192.168.5.171	telemate\william.babij	208	0.0% / 100.0%	7.25%
192.168.5.134	192.168.5.134	120	0.0% / 100.0%	4.18%
192.168.5.132	usrmnewtonvm,192.168.5.132	60	0.0% / 100.0%	2.09%
192.168.5.137	192.168.5.137	60	0.0% / 100.0%	2.09%
Totals		**2.80 KB**	**0.0% / 100.0%**	**100.00%**

Copyright © 2012 TeleMate.Net Software. All rights reserved.

Volume Summary by User Interface and IP

From 08/21/2012 To 08/21/2012

2012-08-21 - Volume by Site for House NetFlow\RG1

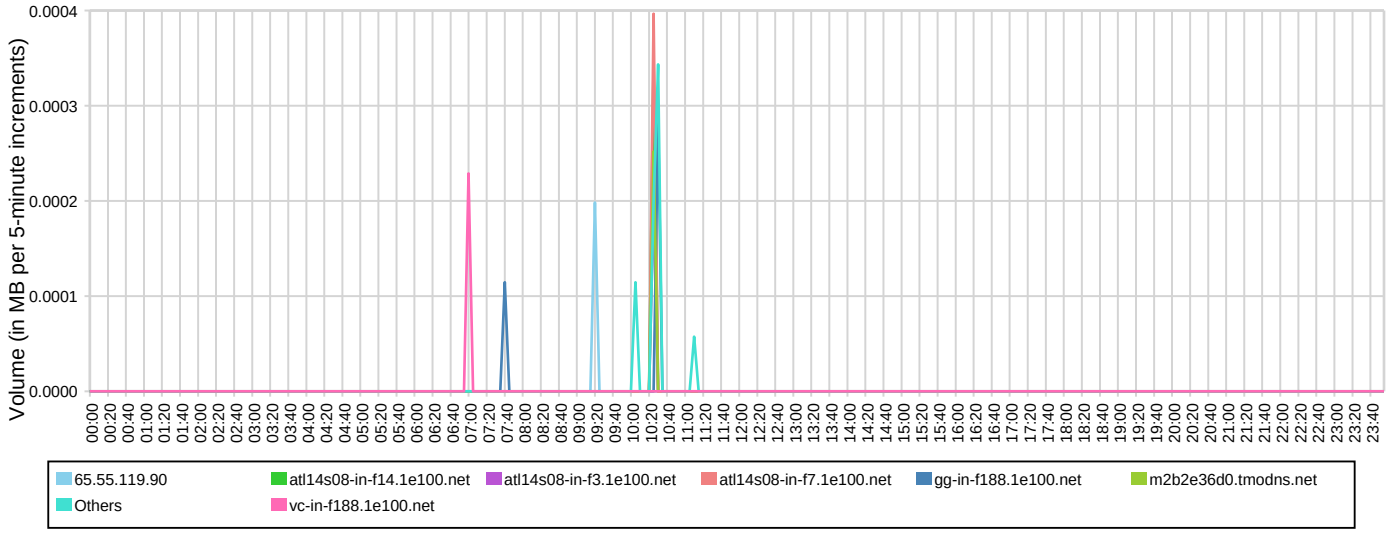

Top 30 Sites for House NetFlow\RG1

Site	Category	Volume	Percent Up / Down	Percent of Total
gg-in-f188.1e100.net		420	0.0% / 100.0%	14.64%
atl14s08-in-f7.1e100.net		416	0.0% / 100.0%	14.50%
atl14s08-in-f14.1e100.net		364	0.0% / 100.0%	12.69%
m2b2e36d0.tmodns.net		264	0.0% / 100.0%	9.21%
vc-in-f188.1e100.net		240	0.0% / 100.0%	8.37%
65.55.119.90		208	0.0% / 100.0%	7.25%
atl14s08-in-f3.1e100.net		208	0.0% / 100.0%	7.25%
atl14s08-in-f17.1e100.net		180	0.0% / 100.0%	6.28%
deploy.akamaitechnologies.com		180	0.0% / 100.0%	6.28%
atl14s08-in-f18.1e100.net		120	0.0% / 100.0%	4.18%
atl14s08-in-f0.1e100.net		104	0.0% / 100.0%	3.63%
atl14s08-in-f5.1e100.net		104	0.0% / 100.0%	3.63%
213.146.189.202		60	0.0% / 100.0%	2.09%
Totals		**2.80 KB**	**0.0% / 100.0%**	**100.00%**

Copyright © 2012 TeleMate.Net Software. All rights reserved.

Volume Summary by User Interface and IP

From 08/21/2012 To 08/21/2012

2012-08-21 - Volume by Port for House NetFlow\RG1

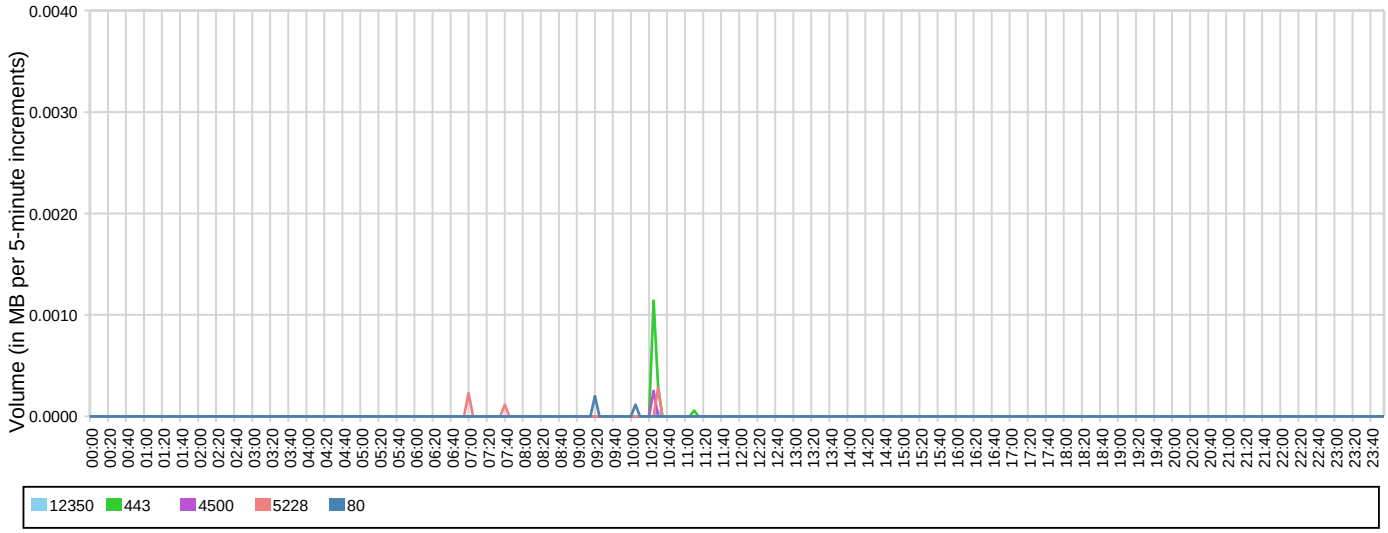

Top 30 Ports for House NetFlow\RG1

Port	Protocol	Volume	Percent Up / Down	Percent of Total
443	https	1.52 KB	0.0% / 100.0%	54.25%
5228	tcp	660	0.0% / 100.0%	23.01%
80	http	328	0.0% / 100.0%	11.44%
4500	udp	264	0.0% / 100.0%	9.21%
12350	tcp	60	0.0% / 100.0%	2.09%
Totals		**2.80 KB**	**0.0% / 100.0%**	**100.00%**

Copyright © 2012 TeleMate.Net Software. All rights reserved.